



#### Active Ownership Report

When customers entrust us with their assets and savings, it is our duty to serve their interests by providing investment solutions with the goal to deliver competitive and long-term performance. Our firm commitment to **Responsible Investment** is an integral part of this duty. It is about making better-informed investment decisions – addressing issues of risk, problems, and dilemmas, and influencing portfolio companies through **active ownership** to contribute to a positive outcome.

**Active ownership** – through direct dialogue, collaborative engagement and voting at the annual general meetings – is an important part of our ability to create long-term value to the companies we invest in and to our investors.

We believe it is more responsible to address material sustainability matters as investors rather than refraining from investing when issues of concern arise, leaving the problem to someone else to solve. Our investment teams are the change agents who can impact companies to manage risks and opportunities.

The aim of our **Active Ownership Report** covering three parts '**Engagements**', '**Collaborative Engagements**' and '**Voting**' is to provide our customers and stakeholders with regular updates on our progress and results.

#### The 3 parts of the report



Part 1: Engagements



Part 2: Voting



Part 3: Collaborative Engagements



#### Where to get additional information



Responsible Investment Policy <a href="click here">click here</a>



Active Ownership Instruction click here



Investment Restrictions click here



Voting Guidelines click here



Our Responsible Investment Journey click here



Investment Approach on Climate click here



*Proxy Voting Dashboard* click here



Principal Adverse Impact Statement click here



## Active Ownership Report, Part 1 Engagements



This presentation is intended to be used as marketing material as defined by the European Directive 2014/65/EU dated 15 May 2014 (MiFID II) in Austria, Belgium, Denmark, Finland, France, Germany, Luxembourg, the Netherlands, Norway, Sweden, Switzerland and the United Kingdom.




#### Engagements introduction

We believe that investment manager-driven dialogue with portfolio companies is the most effective as the investment teams are the experts of their respective strategies and portfolios, and tasked with the buy/sell decision.

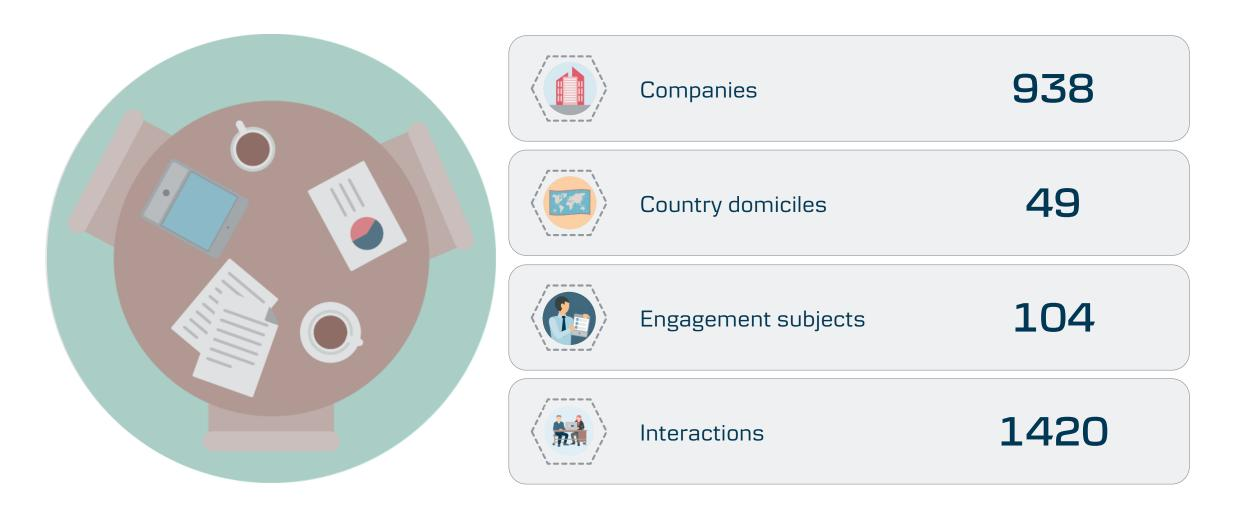
As such, the investment teams engage on a regular basis with investee companies on material ESG matters in order to enhance and protect the value of the investments.

In order to ensure a structured engagement process, we log and monitor company dialogue and progress.



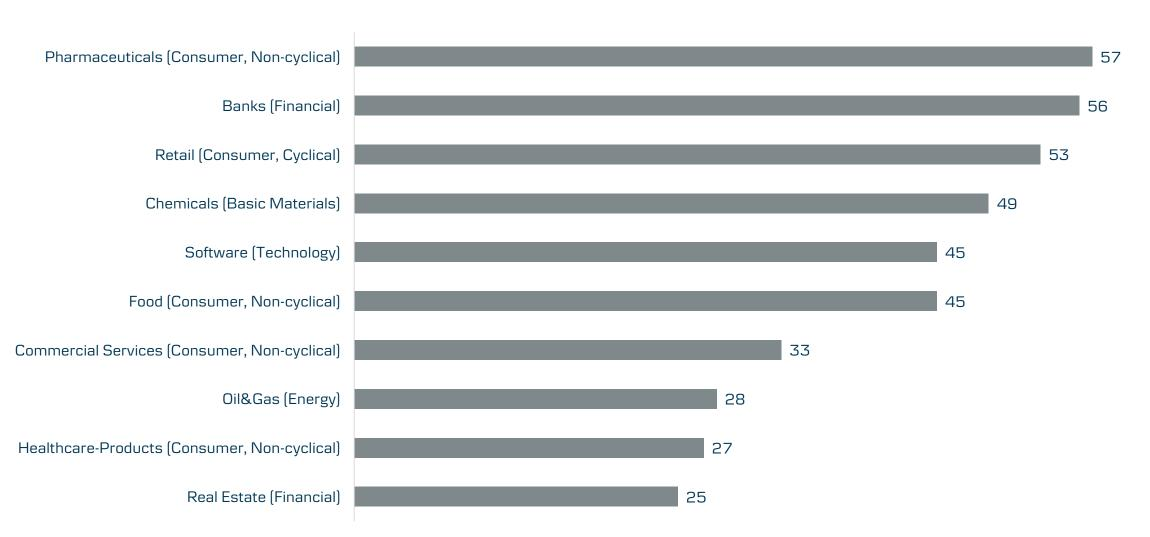


#### In 2021, we have had the following engagement activities



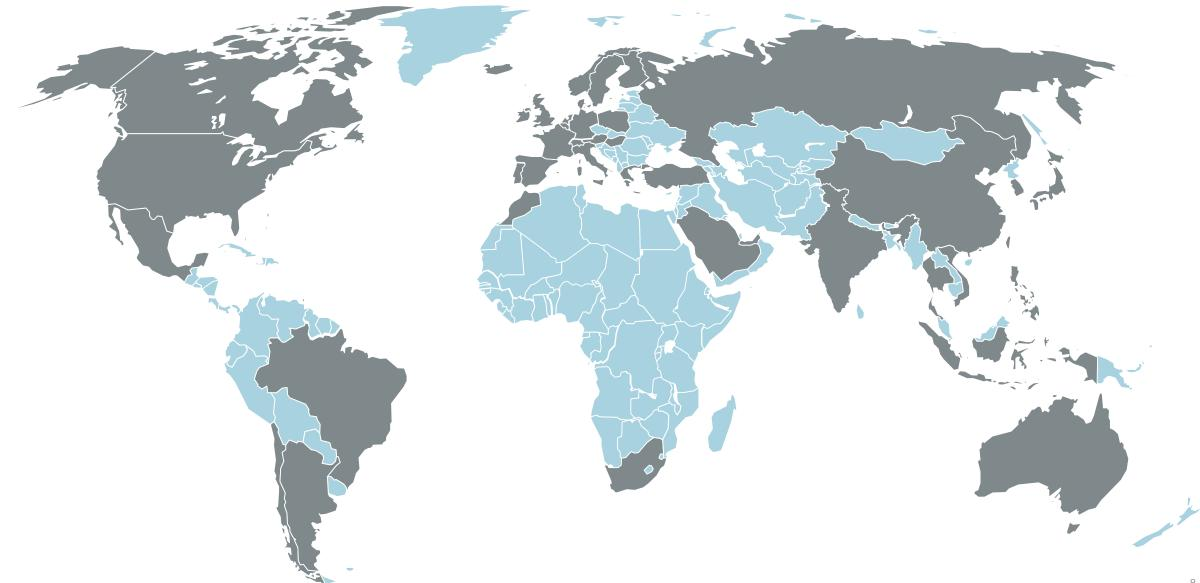


# Top 10 industries most engaged with Number of companies per industry (Sector in bracket)





## Engagement with companies domiciled across the world



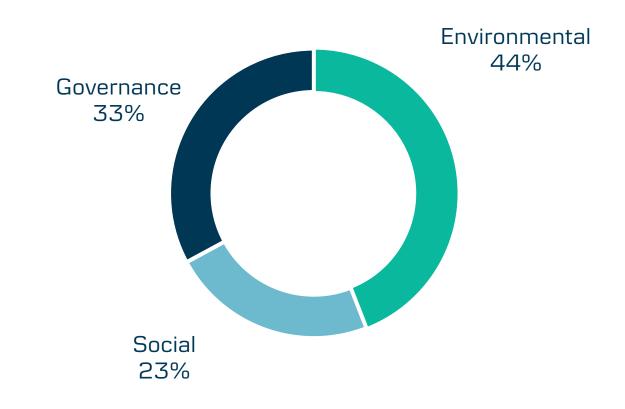








## Split between engagement subjects



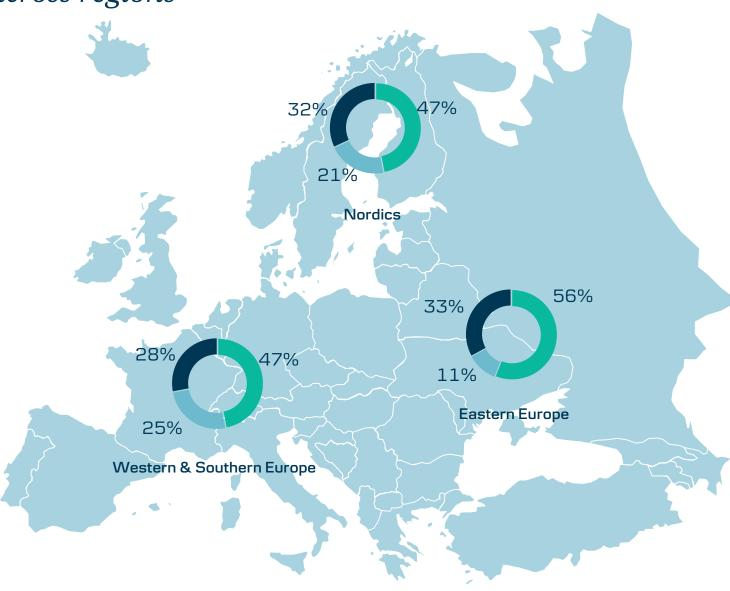






### Split between engagement themes across regions











### Engagements subjects discussed

Water & Wastewater Management Sustainability Integration & Reporting Supply Chain Management Technology Disruption Physical Impacts Of Climate Change Management of The Legal & Regulatory Environment Waste & Hazardous Materials Management Digitalisation As Sustainability Driver SDGs Sustainability Targets Employee Engagement, Diversity & Inclusion Critical Incident Risk Management Sustainable Transports Systemic Risk Management Selling Practices & Product Labeling Materials Sourcing & Efficiency Sustainable Shipping Product Design & Lifecycle Management Environmental Supply Chain Anti-Trust Issues & Competitive Behavior Human Rights & Community Relations Anti-Corruption Issues & Handling Sustainability Strategy Responsible Drinking Tax Issues Sustainability Certificates Restructuring Share Buybacks Sustainable Products Decent Work & Economic Growth Research & Development Regulatory Compliance Resource Efficiency Impact of Tax Regulation Product Quality & Safety Regulations Plastic/Recycling Products Quality Management Palm Oil Production Profit Warning ESG Issues In Fish Farming Political Risk Ownership Structure SDGs Overboarding Product Development Green Financing Military Sales Process Green Buildings Labor Standards/Practices Incentive Programs GHG Emissions Gender Equality EU Taxonomy Executive Composition Employee Health & Safety Executive Compensation Environmental Regulation Animal Welfare Corporate Governance Personnel Turnover Environmental Issues Corporate Disclosure Business Model Resilience Compliance Procedures Dividends Corporate purpose Indigenous Rights Environmental Incidents Future Fit Food Safety ESG Integration Energy Transformation AML Issues & Handling Employee Retention Competence ESG Funding Energy Management Digitalisation Data Privacy Energy Efficiency Corporate Behavior Access & Affordability Automation Accounting Chemicals management Deforestation Data Security Business Ethics Energy Consumption Automation Board Composition Ecological Impacts Board Compensation Customer Education Agr









## Top 7 engagement subjects discussed across themes

	E			S			G	
Rank	Subject	Count	Rank	Subject	Count	Rank	Subject	Count
1	GHG Emissions	283	1	Employee Health & Safety	98	1	M&A	147
2	Energy Efficiency	103	2	Access & Affordability	84	2	Board Compensation	135
3	Energy Transformation	98	3	Employee Engagement, Diversity & Inclusion	71	3	Capital Structure	91
4	Circular Economy	96	4	Business Model Resilience	61	4	ESG Integration	89
5	Climate Neutrality	77	5	Data Security	60	5	Dividends	65
6	EU Taxonomy	72	6	Supply Chain Management	42	6	Corporate Governance	61
7	Environmental Issues	69	7	Digitalisation	35	7	Board Composition	44

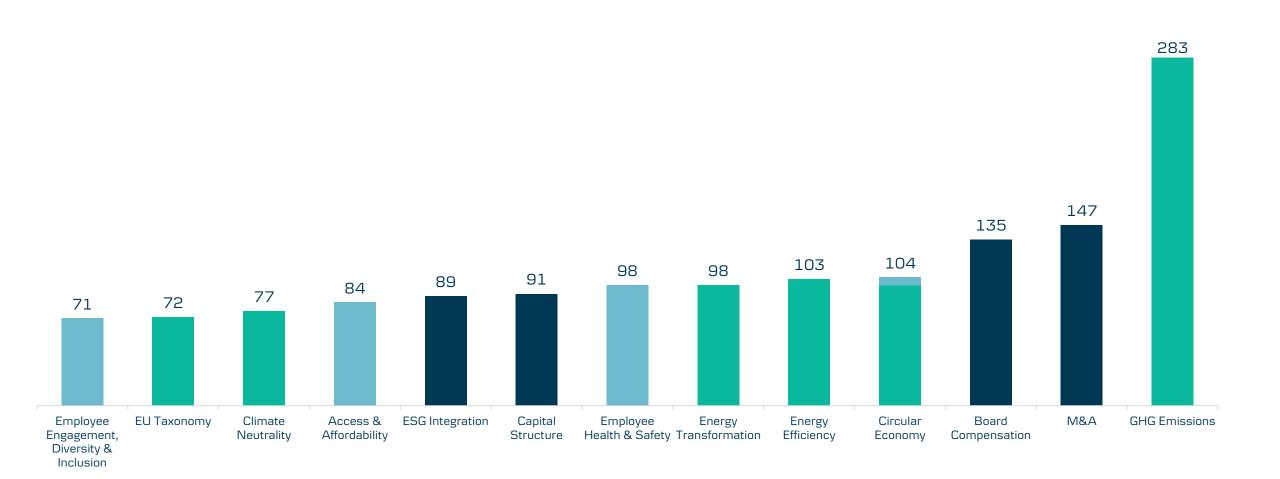








### Most frequent engagement subjects discussed

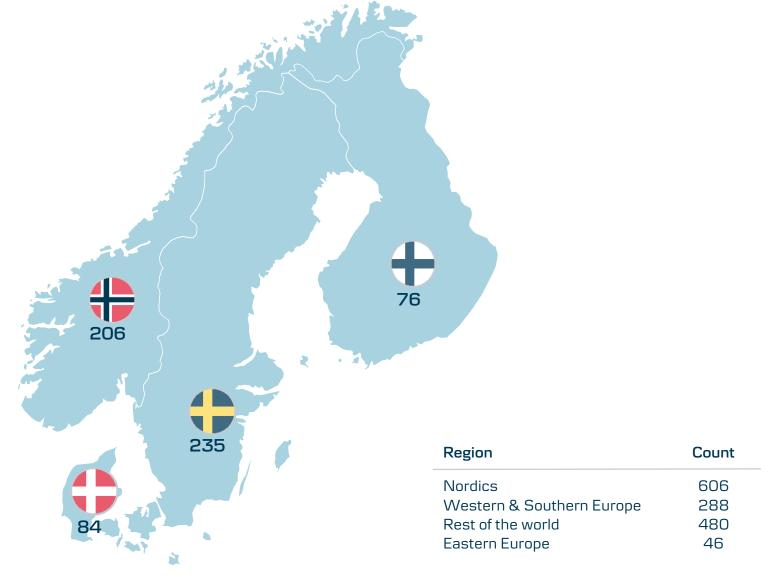






### Top 10 and interactions distribution across Nordic countries & regions

Rank	Country	Count
1	Sweden	235
2	United States	218
3	Norway	206
4	Japan	105
5	Denmark	84
6	Finland	76
7	United Kingdom	68
8	China	54
9	Germany	45
10	France	40





## Most commonly addressed engagement subjects across geography

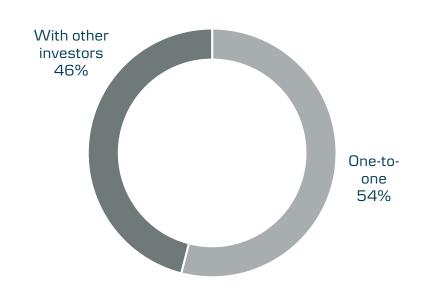




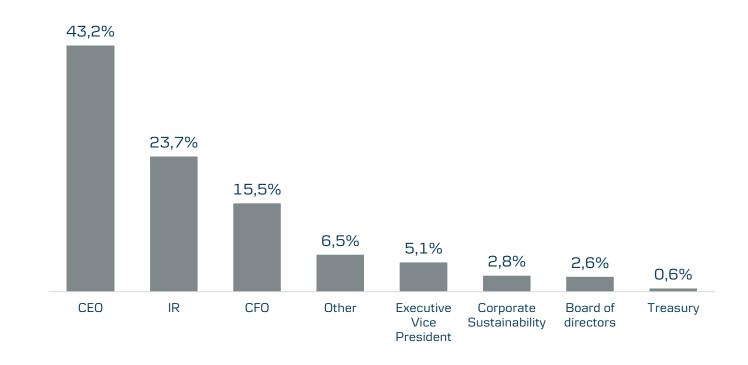


#### Company interactions by meeting type and participants

#### Share of meeting types



#### Share of meetings by participants





#### Principal Adverse Impacts (PAIs)

We consider the principal adverse impacts on sustainability factors that our investment decisions have. We address principal adverse impacts on sustainability factors according to their materiality and type.

We use external market research providers and other publicly available information, internal dashboards, tools and frameworks and the expertise of our Investment and Responsible Investment teams to identify the principal adverse impacts on sustainability factors. While the considerations relevant to principal adverse impacts on sustainability factors are different from those relating to sustainability risks, we identify principal adverse impacts in the investment decision-making process via utilization of the same framework as the one applied for sustainability risk integration. How sustainability risks are identified is outlined in the Responsible Investment Policy. The consideration and prioritization of identified principal adverse impacts are further defined in the underlying instructions to the Policy.

We address principal adverse impacts through our active ownership and investment restriction activities as described in our Responsible Investment Policy. Active ownership is conducted through voting, dialogue and collaborative activities. In addition, we have incorporated the principal adverse impact indicators into our voting guidelines. Our screenings can result in exclusions related to principal adverse impacts. We exclude companies based on violations in relation to international standards such as the Global Compact and OECD Guidelines for Multinational Enterprises. For example, certain companies that contribute significantly to climate change, damage biodiversity, water pollution, violate human rights, have insufficient labor rights or are involved in corruption are excluded.

We have mapped the mandatory and voluntary indicators of principal adverse impacts to our ESG subjects that based on them our investment teams engage with the investee companies. The coverage of PAIs indicators by categories for corporate and for Sovereigns, Supranationals include in the following slides.



#### Adverse sustainability indicators in scope for PAIs

#### Climate and

#### other environmental-related indicators

Activities negatively affecting biodiversity sensitive areas

Carbon emission reduction initiatives

Carbon footprint

Chemical production

Deforestation

Emissions of air pollutants

Emissions of inorganic pollutants

Emissions of ozone depletion substances

Emissions to water

Energy consumption by type of non-renewable sources of energy

Energy consumption intensity per high impact climate sector

Exposure to areas of high water stress

Fossil fuel sector activity

**GHG** emissions

**GHG** intensity

Green securities

Hazardous waste ratio

Land degradation, desertification, soil sealing

Natural species and protected areas

Non-recycled waste ratio

Non-renewable energy consumption and production

Sustainable land/agriculture practices

Sustainable oceans/seas practices

Water management policies

Water usage and recycling

## Social and employee, respect for human rights, anti-corruption and anti-bribery matters

Action taken to address breaches of standards of anti-corruption and anti-bribery

Anti-corruption and anti-bribery policies

Board gender diversity

Convictions and fines for violation of anti-corruption and anti-bribery laws

Excessive CEO pay ratio

Exposure to controversial weapons

Grievance/complaints handling mechanism related to employee ...

matters

Human rights due diligence

Human rights policy

Identified cases of severe human rights issues and incidents

Incidents of discrimination

Number of days lost to injuries, accidents, fatalities or illness

Operations and suppliers at significant risk of incidents of child labor

Operations and suppliers at significant risk of incidents of forced or compulsory labor

Processes and compliance mechanisms to monitor compliance with UNGC principles and OECD Guidelines

Processes and measures for preventing trafficking in human beings

Rate of accidents

Supplier code of conduct

Unadjusted gender pay gap

Violations of UNGC principles and OECD Guidelines

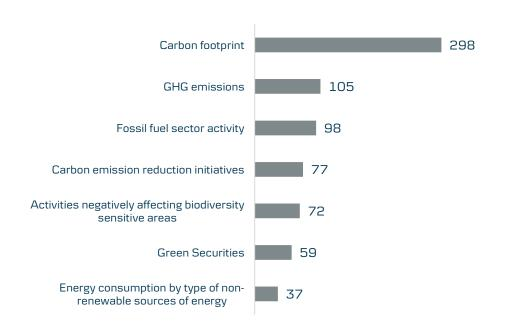
Whistle-blower protection

Workplace accident prevention policies

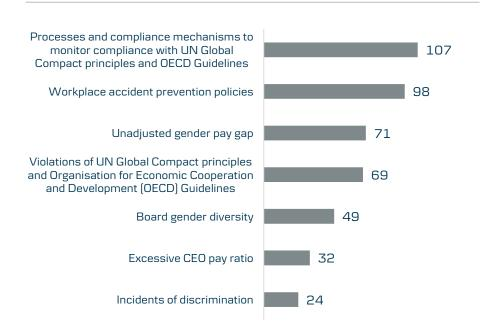


#### Top 7 Adverse sustainability indicators in company engagements addressed

Climate and other environmental-related indicators\*



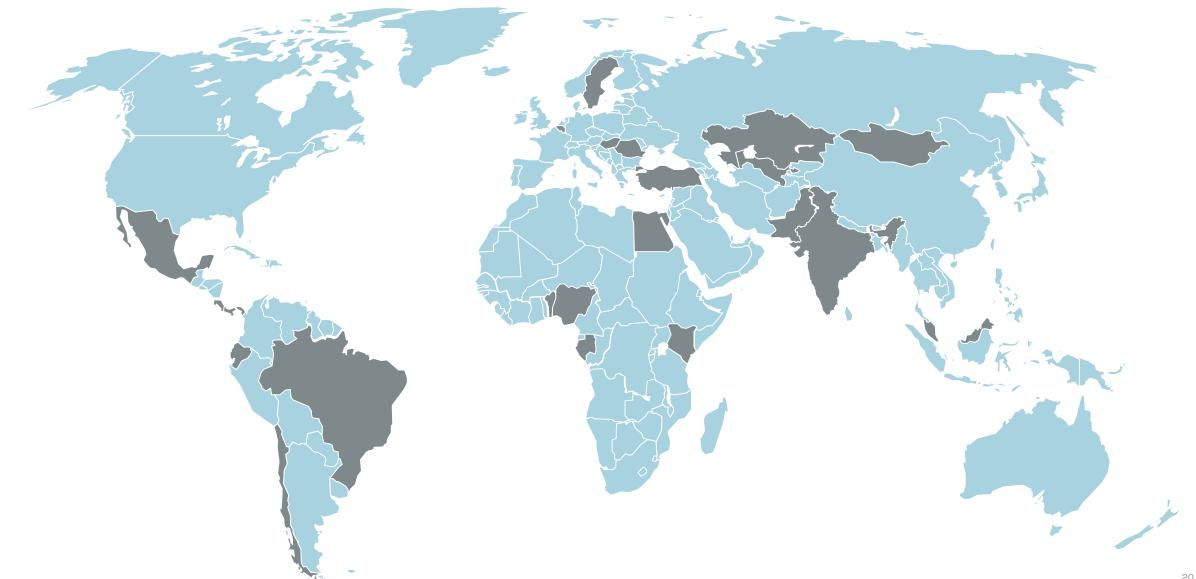
## Social and employee, respect for human rights, anti-corruption and anti-bribery matters\*



<sup>\*</sup> Adverse sustainability impact indicators may have been engaged within certain broader engagement subjects



### Sovereigns: In 2021, we have had 30 engagements with 25 governmental entities





#### Sovereigns: In 2021, we have had 24 engagement subjects discussed



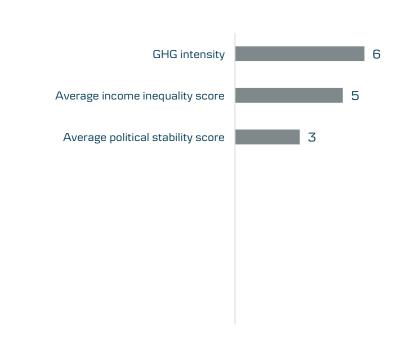


#### Sovereigns: Adverse sustainability indicators in scope for PAIs

## Environmental, Social, Governance and Human Rights Indicators

Average corruption score
Average freedom of expression score
Average human rights performance
Average income inequality score
Average political stability score
Average rule of law score
GHG intensity
Investee countries subject to social violations
Non-cooperative tax jurisdictions

## Adverse Sustainability Indicators\* in Sovereign Engagements addressed



<sup>\*</sup> Adverse sustainability impact indicators may have been engaged within certain broader engagement subjects



## Active Ownership Report, Part 2 Voting






#### Voting introduction

The general meetings of companies are an opportunity to voice our opinion, vote on issues of key importance, and contribute to the good governance of the company. We seek to vote on all shares held, under both passive and active strategies, while taking into account preconditions, resources, and the costs of exercising voting rights.

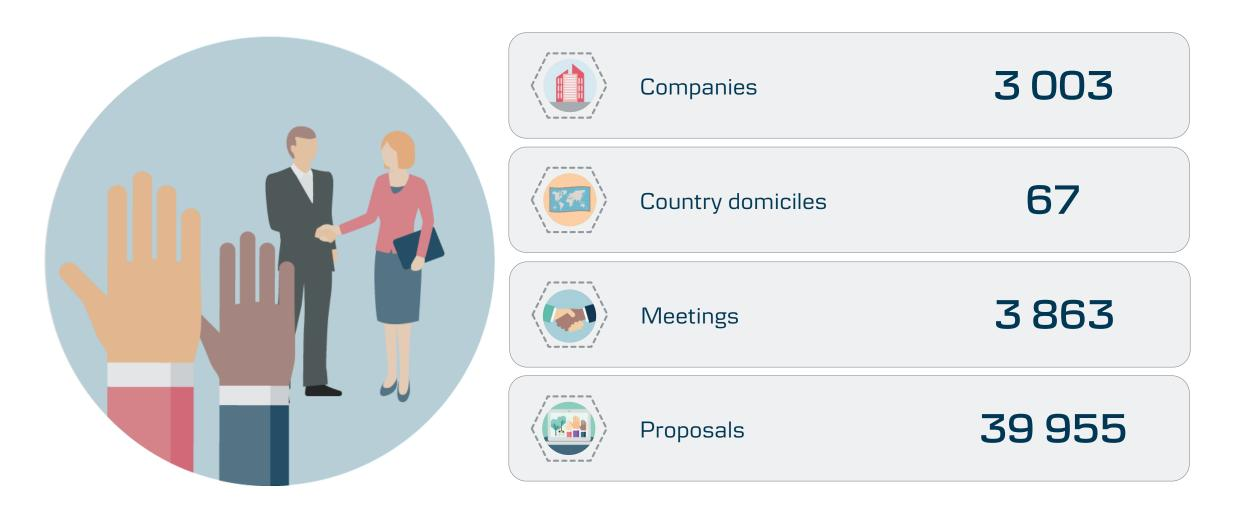
Our Danske Bank Voting Guidelines serve as our default position for all proposals, but our investment teams managing our active portfolios can deviate based on case specific details. As enshrined in our Active Ownership Policy and Instructions, voting must always be carried out for the benefit of the investors.

In order to ensure a structured and transparent process, we log and publish records of the vote that we have conducted either by ourselves or through a service provider.





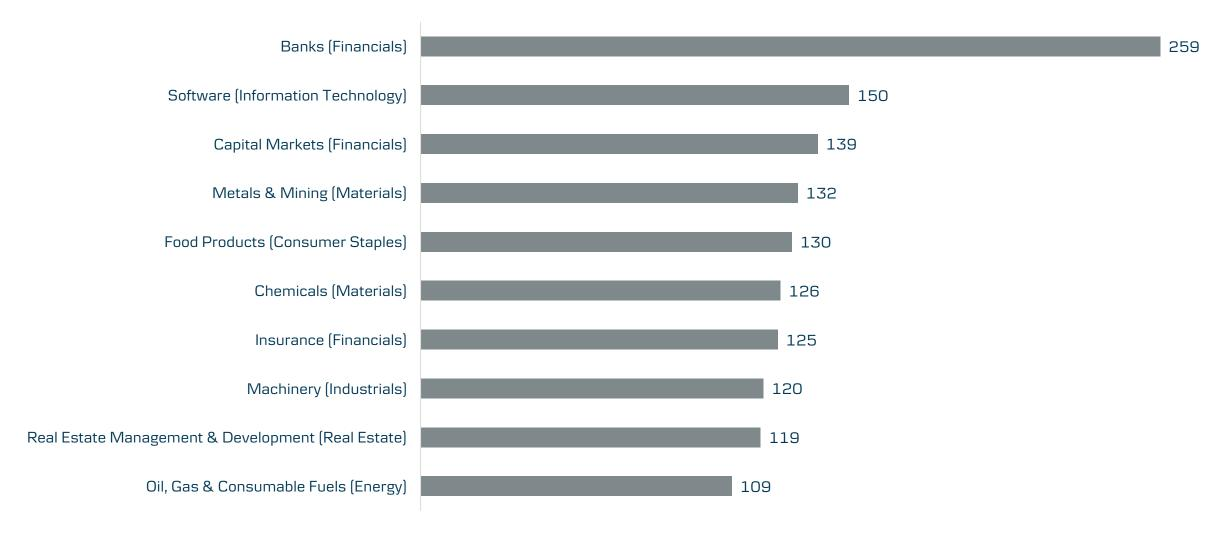
#### In 2021, we have had the following voting activities





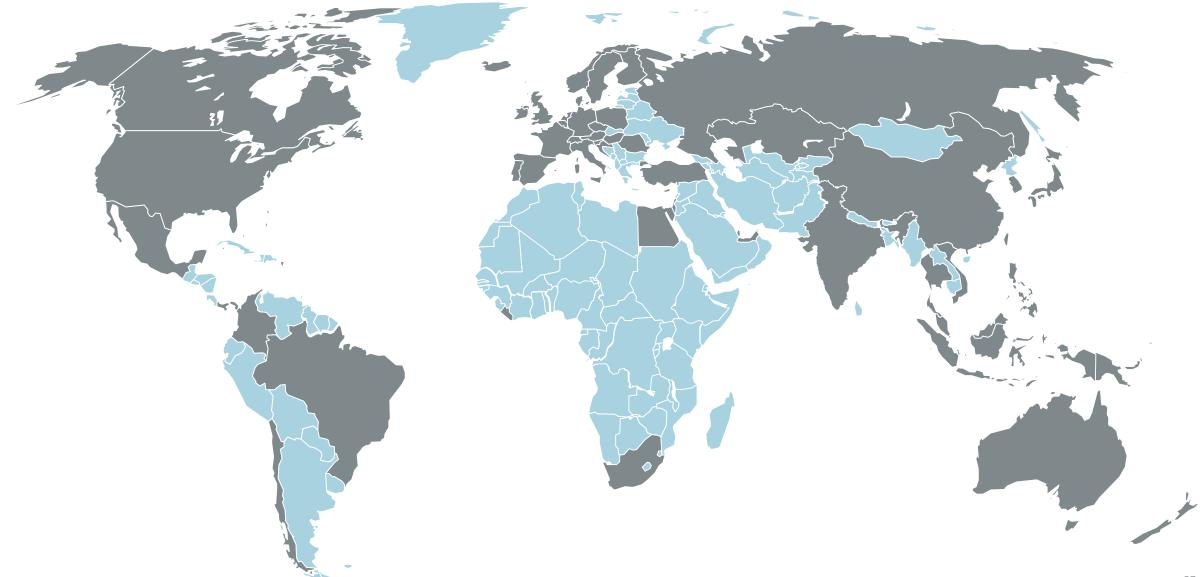
### Top 10 industries most voted

Number of companies per industry (Sector in bracket)



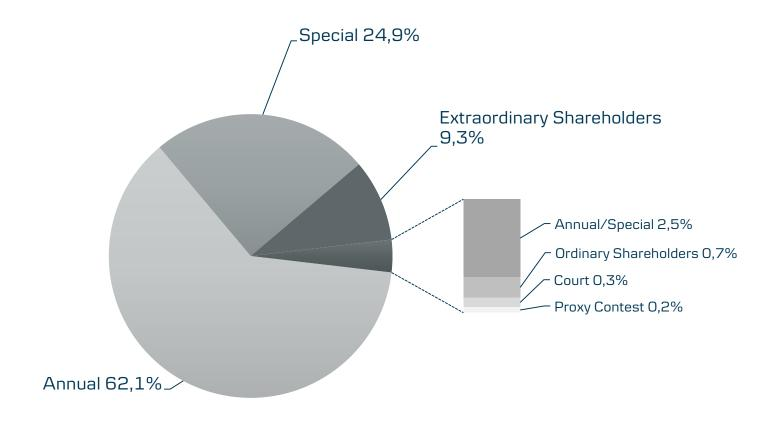


## Voting on companies domiciled across the world





## Split between meeting types

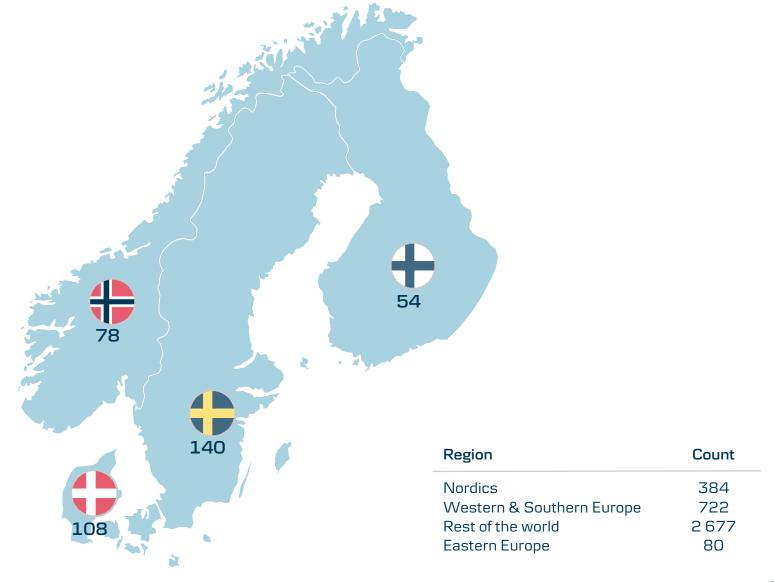






#### Top 10 and voting distribution across Nordic countries & regions

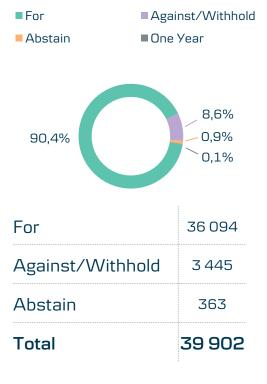
Rank	Country	Count	
1	USA	915	
2	China	816	
3	Japan	267	
4	India	157	
5	Sweden	140	
6	Cayman Islands	133	
7	United Kingdom	127	
8	Denmark	108	
9	Norway	78	
10	Brazil	75	



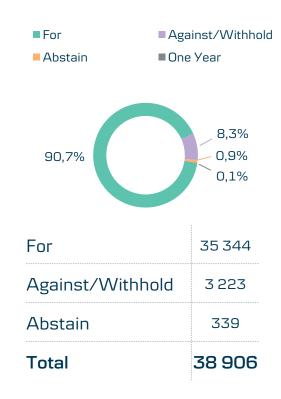


#### Split between voting instructions and voted proposals

#### Voted proposals



#### Management proposals



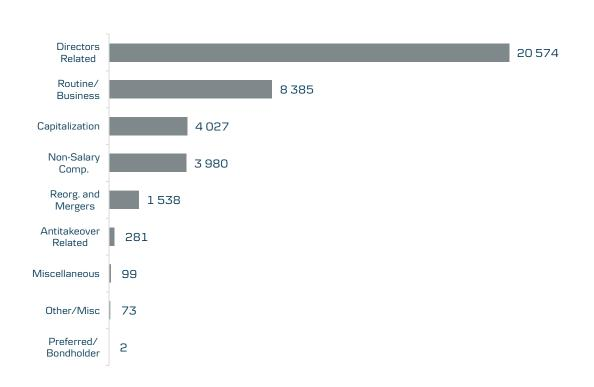
#### Shareholder proposals



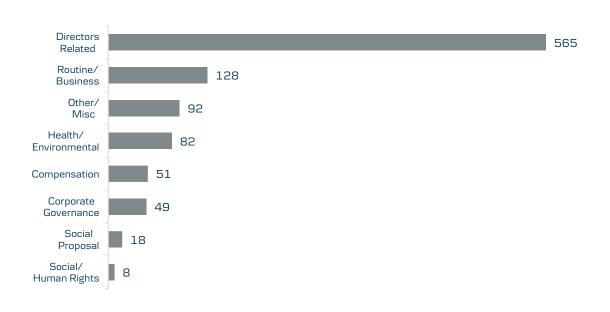


## Split between voted proposals categories

#### Management proposals

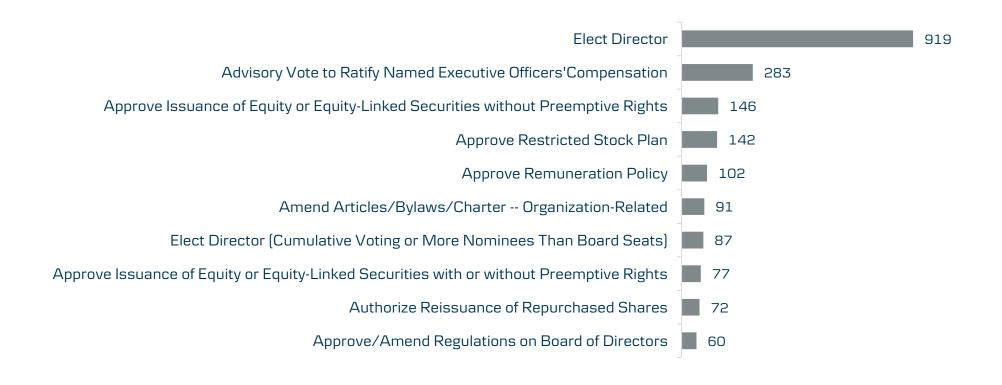


#### Shareholder proposals



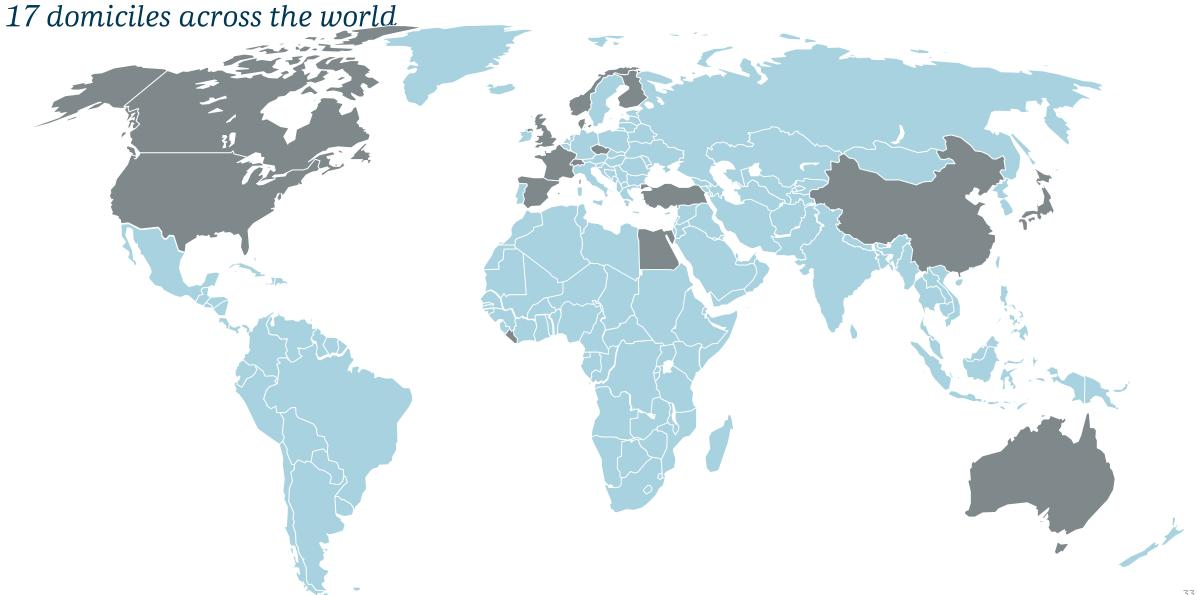


#### Top 10 voted proposals against Management recommendations



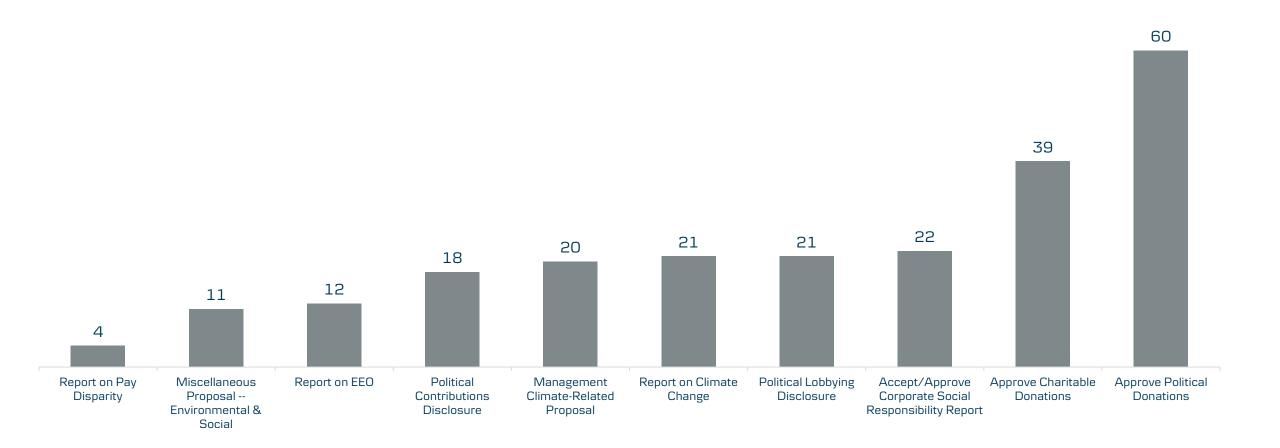


In 2021, we have voted 'For' on Environmental & Social proposals on 184 companies in



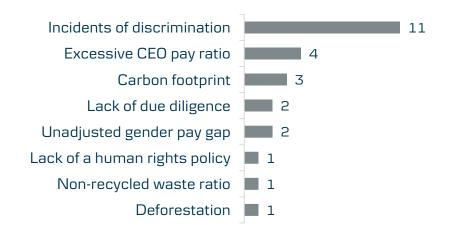


#### Most common Environmental & Social proposal items voted 'For'





# In 2021, we have voted 'For' on the following proposals linked to Adverse Sustainability Indicators





## Active Ownership Report, Part 3 Collaborative Engagements






# Collaborative Engagements introduction

In addition to our investment teams' direct engagement with companies and our voting activities, we are part of numerous investor initiatives and alliances where we together with other investors influence companies to take action on sustainability issues and contribute to sustainable development.

Through alliances and initiatives, we encourage companies to increase transparency and disclosure of e.g. climate impact and to move towards more sustainable business practices.

Collaborating with others supports and strengthens our ability to influence companies, as it can increase the power of our voice as an investor.





### Danske Bank Group membership of Investor initiatives and alliances



### Sustainability Accounting Standards Board

We have partnered with the Sustainability Accounting Standards Board to leverage their research and approach to which sustainability issues are business-critical and important for companies to address and manage, including climate related issues. In our engagements, we urge companies to adopt this approach as a way of enhancing their disclosure of which climate issues are critical for their business.



#### Task Force on Climate-related Financial Disclosures

TCFD develops voluntary, consistent, climate-related financial risk disclosures for use by companies when providing information to investors, lenders, insurers or other stakeholders. Danske Bank use TCFD recommendations to help structure our engagements with companies as part of our goal of being a change agent supporting companies in the transition to low-carbon business models and creating real world positive outcomes.



### The Institutional Investors Group on Climate Change

The European investor alliance focuses on mitigating climate change. The group has more than 250 members and its mission is to mobilise capital for the low-carbon transition and to ensure resilience to the effects of a changing climate by collaborating with companies, policymakers and fellow investors. The group works to support and help define the public policies, investment practices and corporate behaviours that address the long-term risks and opportunities associated with climate change.



### Carbon Disclosure Project

The organisation encourages companies and cities to disclose their climate impact and aims to reduce companies' greenhouse gas emissions and mitigate climate change risk. The organisation collects and shares information on greenhouse gas emissions and climate strategies in order to provide data and tools that enable investors to mitigate climate-related risks in investment decisions.



# Danske Bank Group membership of Investor initiatives and alliances

#### Net Zero Asset Management Initiative

The Net Zero Asset Managers initiative is a group of international asset managers committed to supporting the goal of net zero greenhouse gas emissions by 2050 or sooner, in line with global efforts to limit warming to 1.5 degrees Celsius; and to supporting investing aligned with net zero emissions by 2050 or sooner. It is an initiative designed to mobilise action by the asset management industry that demonstrates leading practice in driving the transition to net zero and delivers the ambitious action and investment strategies that will be necessary to achieve the goal of net zero emissions. It also provides a forum to share best practice and overcome barriers to aligning investments to that net zero goal.



We are a signatory to the Montreal Carbon Pledge and we publicly disclose the carbon footprint of our equity and bond investment funds. Going forward, we will continue to increase the number of funds where we disclose their carbon footprint.



#### Climate Action 100+

It is one of the world's largest investor led engagement initiatives. Together with more than 500 global investors we engage with the world's largest corporate greenhouse gas emitters to curb CO2 emissions in line with the Paris Agreement's climate targets and improve carbon emission disclosures. The initiative targets companies in the oil and gas, utilities, mining and metals, transportation, industrials and consumer products sectors.



#### Partnerships for Carbon Accounting Financials

A global partnership of financial institutions that work together to develop and implement a harmonized approach to assessing and disclosing the greenhouse gas emissions associated with their loans and investments.



.::PRI Montréa PLEDGE



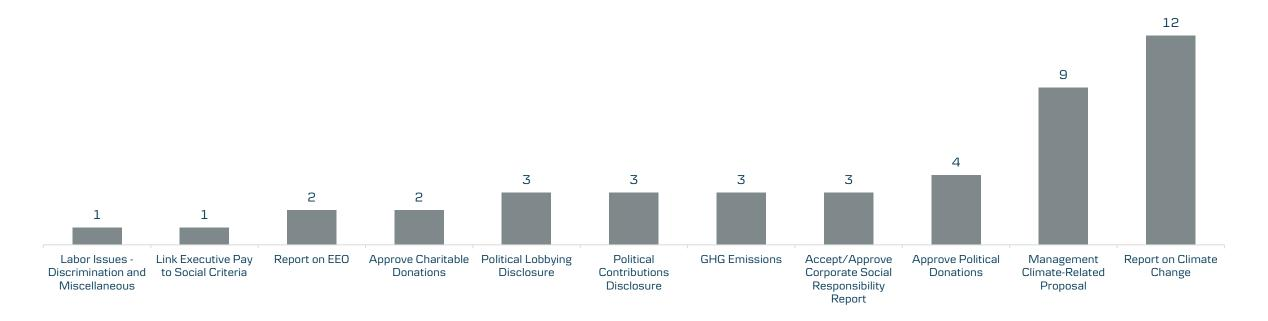
# Focus on climate change through Climate Action 100+

#### Targeted engagement with Caterpillar Inc.

We are currently engaging directly with the US construction equipment manufacturer *Caterpillar Inc.* together with other members of Climate Action 100+ and other large shareholders. Main priority is to build trust and a long-term relationship with the company and to be able to help and support them in their climate efforts. One tangible climate objective is to have Caterpillar Inc. commit to setting carbon emission reduction targets aimed at achieving carbon-neutrality by 2050.

#### Voting for increased climate transparency

We use our voting rights at companies' annual general meetings to influence companies on climate matters. In H1 2021, we voted at general meetings on 113 companies. From our perspective it is important that companies are transparent about their climate lobbying activities and that they do not influence lawmakers to drop new regulations aimed at curbing carbon missions and supporting the transition to a cleaner society. Therefore, we have an ambition to vote at the general meetings of all Climate Action 100+companies where we are owners.





### Disclaimer & contact information

This publication has been prepared by Wealth Management — a division of Danske Bank A/S ("Danske Bank"). Danske Bank is under supervision by the Danish Financial Supervisory Authority (Finanstilsynet).

This publication has been prepared for information purposes only and it is not to be relied upon as investment, legal, tax, or financial advice. The Reader must consult with his or her professional advisors as to the legal, tax, financial or other matters relevant to the suitability and appropriateness of an investment. It is not an offer or solicitation of any offer to purchase or sell any financial instrument. Whilst reasonable care has been taken to ensure that its contents are fair and true, and not misleading, no representation is made as to its accuracy or completeness and no liability is accepted for any loss arising from reliance on it. We accept no responsibility for the accuracy and/or completeness of any third party information obtained from sources we believe to be reliable but which have not been independently verified.

Any reference herein to any financial instrument and/or a particular issuer shall not constitute a recommendation to buy or sell, offer to buy, offer to sell, or a solicitation of an offer to buy or sell any such financial instruments issued by such issuer.

Danske Bank (acting on its own behalf or on behalf of other clients), its affiliates or staff, may perform services for, solicit business from, hold long or short positions in, or otherwise be interested in the investments (including derivatives), of any issuer mentioned herein.

Neither this document nor any copy of it may be taken or transmitted into the United States of America, its territories or possessions (the 'United States') or distributed directly or indirectly in the United States or to any U.S. person (as defined in Regulation S under the U.S Securities Act of 1933, as amended), including any national or resident of the United States, or any corporation, partnership or other entity organised under the laws of the United States.

Copyright © Danske Bank A/S. All rights reserved. This publication is protected by copyright and may not be reproduced in whole or in part without permission.

Danske Bank Asset Management — a division of Danske Bank A/S Holmens Kanal 2-12 DK-1092 Copenhagen, Denmark Company reg. no.: 61 12 62 28 Tel. +45 45 13 96 00

Fax +45 45 14 98 03

https://danskebank.dk/asset-management



AAK AB Air Liquide SA Antofagasta PLC Aars AS Airthings ASA **ABB I td** Aisin Corp AQ Group AB Abbott Labs Aker ASA AbbVie Inc. Aker BioMarine ASA Aquaporin A/S Absolent AB Aker BP ASA Arab Petroleum Investments Corp ACCIONA Energia Internacional SA Aker Carbon Capture ASA Arctic Bioscience AS Accton Technology Corp Aker Clean Hydrogen AS Aker Horizons Holding AS Ardagh Packaging Holdings Ltd Active Brands AS Ares Capital Corp Activision Blizzard Inc. Aker Solutions ASA Akzo Nobel NV Argenx SE Acuity Brands Inc. Arion Banki HF Adderacare AB Alain Afflelou SA AddI ife AB Albertsons Cos Inc.

Alnylam Pharmaceuticals Inc.

Altera Shuttle Tankers LLC

AmerisourceBergen Corp

Alrosa PJSC

Altice Finco SA

Ambu A/S

Amdocs Ltd

Amplifon SpA

Amazon.com Inc

Alibaba Group Holding Ltd AddNode Group AB Alliant Energy Corp AddTech AB Adecoagro SA Allied Irish Banks PLC ADEKA Corp Alligo AB Adevinta ASA Alm Brand A/S

Adler Pelzer Holding GmbH

Admicom Oyj Advanz Pharma Corp Ltd Aegis Logistics Ltd

Aethon United BR LP / Aethon United

Finance Corp **AFRY AB** Afya Ltd

AGCO Corp

Agilent Technologies Inc Agilyx AS

AIA Group Ltd

Anheuser-Busch InBey SA/NV Antero Midstream Partners LP / Antero Atea ASA Aica Kogyo Co Ltd Midstream Finance Corp

Antero Resources Corp AP Moller - Maersk A/S

Archrock Partners LP / Archrock

Partners Finance Corp

Ario AB Arla Foods Finance A/S

Arla Plast AB Arrow Flectronics Inc.

Arrowhead Pharmaceuticals Inc.

Asahi Co Ltd

Almaviva-The Italian Innovation Co SpA Asbury Automotive Group Inc.

ASDA Group Ltd

Ashland Services BV Asian Paints Ltd

ASM International NV ASPEED Technology Inc

Assa Abloy AB

Assemblin Financing AB

Assicurazioni Generali SpA Astellas Pharma Inc.

AstraZeneca PLC

**BASF SE** Atlantic Sapphire ASA

Atlas Copco AB Bath & Body Works Inc Atrium Ljungberg AB Bausch Health Cos Inc. **BAWAG Group AG** Aurora Eiendom AS Aurubis AG Bayer AG

Australia & New Zealand Banking

Group Ltd

Autoliv Inc Beijer Ref

AutoNation Inc. Belden Inc AutoStore Belfius Bank SA Avangrid Inc Beluga Group PJSC Avantor Inc Bergman & Beving AB

Berlin Hyp AG Avanza Bank Holding AB Berry Global Group Inc Avenir LNG Ltd

AVEVA Group PLC Betolar Oy **AVI Ltd** BFWi ASA Aviva PI C **BHG Group AB** BHP Group Ltd Avnet Inc Awardit AB **BICO Group AB** AXA SA Bilibili Inc.

Axalta Coating Systems Dutch Holding

BBV

Axis Bank I td

Ayala Land Inc

Biogen Inc

Biotage Sweden AB

BioGaia AB

Bakkafrost P/F Bio-Techne Corp Biotest AG Ball Corp Baloise Holding AG Black Knight Inc

Blue Racer Midstream LLC / Blue Banco Santander SA

Racer Finance Corp Bank Norwegian ASA BlueScope Steel Ltd Boku Inc

Bank OZK Bank Pembangunan Daerah Jawa

Barat Dan Banten Tbk PT

BoneSupport Holding AB

Becton Dickinson and Co.

Barclays PLC Booking Holdings Inc



Boreal Holding AS

Boston Scientific Corp

Bouvet ASA BP PLC BPCE SA

Bravida Holding AB Bredband2 AB

Bristol-Myers Squibb Co British American Tobacco PLC

Brother Industries Ltd

Buckeye Partners LP

Budweiser Brewing Co APAC Ltd

Bufab AB

Burger King France SAS

Buzzi Unicem SpA BW Energy Ltd BWAY Corp

C&S Group Enterprises LLC

Cable One Inc Cadeler A/S

Caisse Federale de Credit Mutuel Caixa Geral de Depositos SA

Cajamar Caja Rural SCC

Cambia Holding AS

Canopy Holdings AS

CAN-PACK SA

Carasent ASA
Cardinal Health Inc.

Cargotec Oyj

Carlisle Cos Inc.

Carlsberg AS

Carnival Corp Carrefour SA

Carriage Services Inc

Carvana Co Cary Group AB

Casino Guichard Perrachon SA

Castellum AB

Catalent Pharma Solutions Inc

Caterpillar Inc

CBR Fashion Finance BV

CD Projekt SA Centene Corp

Central Automotive Products Ltd

Cerner Corp

CF Industries Holdings Inc

Cheerwin Group Ltd Chemometec A/S Chemours Co/The

Cheniere Energy Partners LP Cheplapharm Arzneimittel GmbH China Conch Venture Holdings Ltd

China Merchants Bank Co Ltd

China Resources Gas Group Ltd China State Construction International

Co Ltd

China Tourism Group Duty Free Corp

Ltd

Chr Hansen Holding A/S

Chroma ATE Inc

CHS/Community Health Systems Inc

Cie de Saint-Gobain

Cie Financiere Richemont SA Cie Generale des Etablissements

Michelin SCA

Cikarang Listrindo Tbk PT

Cint Group AB
Citigroup Inc

CK Hutchison Holdings Ltd

Clearway Energy Inc

Cloudberry Clean Energy ASA

CMS Energy Corp

CNX Midstream Partners LP / CNX

Midstream Finance Corp

Codemill AB

Colgate-Palmolive Co

Coloplast A/S

Commercial Metals Co

Compusoft AS

Comstock Resources Inc

Concentric AB

Container Corp Of India Ltd ContourGlobal PLC

Core Laboratories NV Corem Property Group AB

Coty Inc

Country Garden Services Holdings Co

Ltd

Coventry Building Society

C-RAD AB

Crayon Group Holding ASA

Credit Mutuel Arkea SA

CRH PLC

Flectricals Ltd.

Croda International PLC
Crompton Greaves Consumer

Crown European Holdings SA

CSAM Health AS
CTT Systems AB
CVS Health Corp
Cyfrowy Polsat SA
Dai-ichi Life Holdings Inc
Daiichi Sankyo Co Ltd

Daimler AG

Daiwa House Industry Co Ltd

Danfoss A/S

Danone SA Danske Bank A/S

Dago New Energy Corp

DaVita Inc Deere & Co

Delta Electronics Inc

Demant A/S
DeNA Co Ltd
Dermapharm AG
Desenio Group AB
Detsky Mir PJSC

Deutsche Pfandbriefbank AG

Dexcom Inc

Dfds A/S

Diageo PLC

Dick's Sporting Goods Inc

Digital Workforce Services Oy

Dino Polska SA Dios Fastigheter AB

Direct Line Group Ltd

DiscoverIE Group PLC

DNB ASA

Dometic Group AB
Douglas Finance BV

Douglas GmbH

Douzone Bizon Co Ltd

doValue SpA Drax Group PLC DSV A/S

Duell Yhtiot Oy

Dufry One BV Ebbainvest AS

Ecit AS

ECO Animal Health Ltd
Ecoclime Group AB

EDP - Energias de Portugal SA Edwards Lifesciences Corp

Eidsiva Energi AS El Corte Ingles SA

Electrocomponents PLC

Electrolux AB
Eli Lilly & Co

Elior Group SA

Elkem ASA

Elliptic Laboratories AS

ELM BV

Elopak ASA

Embracer Group AB
Emils Karbus AB

EnBW Energie Baden-Wuerttemberg

AG



Endo International PLC **ENEL RUSSIA PJSC ENEOS Holdings Inc** Energizer Holdings Inc

Enigmo Inc

Entra Eiendom AS Epiroc AB

EQT AB Equinix Inc

Equinor ASA

Fricsson AB

Erste Group Bank AG

Essential Utilities Inc

Essity AB Euronav NV

European Energy A/S Evotec International GmbH

Fyraz PI C

**EXACT Therapeutics AS** 

Exel Composites Oyi

Experian PLC Exsitec Holding AB Exxon Mobil Corp Fair Isaac Corp

Fasadgruppen Group AB Fastighets AB Balder Ferroamp Elektronik AB Fidelity National Financial Inc

Finnair Ovi

Fjordkraft Holding ASA

FLSmidth & Co A/S

Flyr AS

Foodco Bondco SA FormPipe Software AB

Fortinova Fastigheter AB

Fortum Ovi

Fractal Design Corp Fremtind Forsikring AS Fresh Market Inc/The

Fresh Water Norway AS

Froy Asa

F-Secure Oyi

Fukuoka Financial Group Inc.

Futu Holdings Ltd Future Corp Galapagos NV Gap Inc/The Garmin I td Gazprom PJSC

GDS Holdings US Inc

Genmah A/S Genovis AB

Geoquip Marine Holding AG

Getinge AB

GHP Specialty Care AB GHS Holding ApS

Givaudan SA

Gjensidige Forsikring ASA GlaxoSmithKline PLC GN Store Nord AS

Godrei Agrovet Ltd

Gram Car Carriers Holdings Pte Ltd Graphic Packaging International Corp

Green Minerals AS

GreenMantra Recycling Technologies

Ltd

Grieg Seafood ASA

Grifols SA Group 1 Automotive Inc

Gruenenthal GmbH

Grupo Aeroportuario del Centro Norte

SAB de CV

GT Capital Holdings Inc

Guala Closures SpA

Guiarat Gas Ltd

H & M Hennes & Mauritz AB H&R Block Inc.

H+H International A/S Hafslund F-Co AS Hamakvorex Co Ltd Hanesbrands Inc

Hangzhou Hikvision Digital Technology

Co Ltd

Hangzhou Tigermed Consulting Co Ltd Iberdrola SA

Hapag-Lloyd AG

Harvey Norman Holdings Ltd

Haugaland Kraft AS Havfram Holding AS

HB Fuller Co HCA Healthcare Inc.

HeadHunter Group PLC

HealthEquity Inc Heimstaden Bostad AB

Heineken NV Hemnet Group AB Hexagon AB

Hexion Inc.

Hindustan Unilever Ltd

HOCHTIEF AG Holcim Capital Corp Ltd

Hologic Inc

Hon Hai Precision Industry Co Ltd

Honda Motor Co Ltd

Horizon Therapeutics Plc

Hornbach Baumarkt AG

Group SA

Housing Development Finance Corp Ltd International Design Group SPA

HT Troplast GmbH

Hua Hong Semiconductor Co Ltd

Hufvudstaden AB Huhtamaki Ovi Humble Group AB

Hurtigruten AS

Husqvarna AB

ICA Gruppen AB Iccrea Banca SpA

ICE Group AS Iceland Bondco PLC

ICICI Bank I td Iconovo AB Idun Industrier AB

IGM Biosciences Inc. IMI PLC

IMINT Image Intelligence AB

Incap Ovi Indutrade AB

Ineos Group Holdings Ltd

Infobric AB

Infosys Ltd

Ingles Markets Inc

Innophos Inc Instalco AB

Intel Corp

Inter RAO LIES PJSC

International Consolidated Airlines

International Flavors & Fragrances Inc

Interpublic Group of Cos Inc/The

Intertek Group PLC Intesa Sanpaolo SpA

Intrum A/S

Ionis Pharmaceuticals Inc.

Ipsen SA

IOVIA Inc.

Isabel Marant Diffusion SAS

ISS A/S I-Tech AB

Ivanhoe Mines I td

Jaguar Land Rover Automotive PLC Japan Wool Textile Co Ltd/The Jazz Pharmaceuticals PLC

JFE Holdings Inc

Jinyu Bio-Technology Co Ltd



Johnson & Johnson Johnson Matthey PLC

Jotun A/S

Judges Scientific PLC

Jyske Bank A/S

K+S AG Kahoot! ASA Kamigumi Co Ltd

Kao Corp **KBC Group NV** KDDI Corp Kedrion SpA

Kehe Food Distributors Inc.

Kemira Ovi Kemppi Oy

Kernel AS/Norway Kerry Group PLC

Kewpie Corp

K-fast Holding AB

Kid ASA Kinden Corp Kindred Group PLC

Kinsale Capital Group Inc

Kiell Midco AB

Klaveness Combination Carriers ASA LifePoint Health Inc.

Kleopatra Holdings 1 SCA Klockner Pentaplast Ltd Koh Young Technology Inc

Kohl's Corp Kojamo Oyj

Komplett ASA Kone Ovi Konecranes Oyj

Kongsberg Gruppen ASA Koninklijke Ahold Delhaize NV

Koninklijke DSM NV Kotak Mahindra Bank Ltd

KPN Telecom BV Kraton Corp

Kronos International Inc. K's Holdings Corp Kungsleden AB Kutxabank SA

Kweichow Moutai Co I td. Kyowa Kirin Co Ltd Lagercrantz Group AB Lamor Corp AB

Landsbankinn HF

LANXESS AG

LEENO Industrial Inc.

Lemonsoft Ovi

Leroy Seafood Group ASA

LG Chem Ltd Lifco AB

Lincoln Electric Holdings Inc

Lindab AB Linde AG Link Abstract LP

LINK Mobility Group Holding ASA

Lintec Corp Lithia Motors Inc. Littelfuse Inc.

Logo Yazilim Sanayi Ve Ticaret AS London Stock Exchange Group PLC

LONGi Green Energy Technology Co Ltd Mekonomen AB Lonza Group AG

Lowell Financial Services GmbH

LUKOIL PJSC Lundin Energy AB Lyko Group AB Mabuchi Motor Co Ltd Macy's Retail Holdings LLC

Magnit PJSC Magnitogorsk Iron & Steel Works PJSC Midsona Sverige AB Makalot Industrial Co Ltd

Mallinckrodt PLC

Mamoura Diversified Global Holding

**PJSC** 

Marks & Spencer PLC

Marlowe PLC Marubeni Corp Masoval AS MasTec Inc

Matador Resources Co. Matalan Finance PLC Maxeda DIY Holding BV

MBCC Group

Mebuki Financial Group Inc

Medcap AB

Media and Games Invest SF

Medicover AB Mowi ASA Medistim ASA Mphasis Ltd MEDNAX Inc. MSCI Inc MTG Holding AB Medtronic PLC

> Munich Re America Corp Musti Group Nordic Ov

Meltwater Holding NV Mutandis SCA Mercell Holding ASA Mytilineos SA

Nanofilm Technologies International Ltd Merck & Co Inc.

Merck KGaA NARI Technology Co Ltd Mereo Biopharma Group PLC National Grid PLC Metso Outotec Ovi NatWest Markets PLC Mettler-Toledo International Inc Navamedic ASA

NCAB Group AB Michaels Cos Inc/The Neptune Energy Group Ltd

Neste Ovi Nestle SA

MIPS AB Mitsubishi Corp

Mitsubishi Motors Corp

Millicom International Cellular SA

Mitsubishi UFJ Financial Group Inc

Mitsui & Co Ltd

Meituan

MMC Norilsk Nickel PJSC Mobile World Investment Corp

MOBLY SA Modulight Ov

MOL Hungarian Oil & Gas PLC Mondelez International Inc

Mondi PI C

Monitchem HoldCo 2 SA

Morningstar Inc

NetFase Inc.

Netcompany A/S

Netel Group Holding AB Network International LLC Nexam Chemical Holding AB

Nibe Industrier AB Nichias Corp Nichirei Corp

Nidda Healthcare Holding GmbH

Nihon Unisys Ltd Nimbus Boats AB

Nippo Corp

Nippon Light Metal Holdings Co Ltd



Nippon Steel Corp

Nippon Suisan Kaisha Ltd

Nippon Telegraph & Telephone Corp

Nixu Oyj NKT A/S

Nobel Bidco BV

Nokian Renkaat Oyj

Nolato AB

Nomad Foods Bondco PLC

Nomura Holdings Inc Nordea Bank Abp Nordhealth AS

Nordic Semiconductor ASA

Nordic Waterproofing Holding A/S

Nordstrom Inc NorgesGruppen ASA Norse Atlantic ASA

Norsk Hydro ASA Norsk Titanium AS Norske Skog ASA

Northern Oil and Gas Inc

Nortura SA

Norwegian Property ASA Nouryon Holding BV

Novartis AG Novatek PJSC Novelda AS Novelis Inc

Novo Nordisk A/S Novozymes A/S NP3 Fastigheter AB NRC Group ASA NRG Energy Inc

Nyfosa AB

Nykode Therapeutics AS

Nykredit Realkredit AS

Obayashi Corp OBOS BBL

Ocean Yield ASA

OCI Co Ltd Odfiell SE

OI European Group BV

OKEA ASA

Olin Corp OMA

Oncoinvent AS

Ono Pharmaceutical Co Ltd

Organon & Co

Oriflame Holding AG

ORIX Corp Orkla ASA Orsted AS Orthex Oyj Ossur HF

Otis Worldwide Corp Outokumpu Oyj

OX2 AB

Pacific Basin Shipping Ltd Pacific Industrial Co Ltd

Pandora A/S

Pareto Bank ASA

Pattern Energy Group LLC
Penske Automotive Group Inc

Pexip Holding ASA Pfleiderer Group SA

Pharmaceutical Product Development

LLC

Phoenix Pharma SE Physitrack PLC Picard Surgeles SAS

Ping An Insurance Group Co of China

Ltd

Pioneer Natural Resources Co Piramal Enterprises Ltd

PKO Bp Bankowy Powszechne Towarzystwo Emerytalne SA Platzer Fastigheter Holding AB

Plejd AB

Polski Koncern Naftowy ORLEN SA

Polygiene AB Polymetal JSC Polyus PJSC

Procter & Gamble Co/The

Profoto AB Pro-Gest SpA ProGroup AG

Proximar Seafood AS
Prudential PLC

Public Power Corp SA PulteGroup Inc

Punch Finance PLC Puregold Price Club Inc Puuilo Oyj QleanAir AB QT Group Oyi

QVC Inc

Rabobank International/Amsterdam

Rana Gruber AS

Randviken Fastigheter AB Range Resources Corp

RAO Norilsk Nickel OJSC

Ratos AB

Reach Subsea ASA Redsense Medical AB

Refresco Group BV

Renewable Energy Group Inc

ResMed Corp

Restaurant Brands International LP

Revenio Group Oyj

Rexel SA Rinnai Corp Rio Tinto PLC

Risk Intelligence A/S

Rite Aid Corp Roche Holding AG

Rockwell Automation Inc ROCKWOOL International A/S Robto Pharmaceutical Co I td

Rosneft Oil Co PJSC

Rossini Acquisition Sarl Royal Dutch Shell PLC Royal Unibrew A/S Rugvista Group AB

**RWE AG** 

Rystad Energy AS S&P Global Inc

Salmar ASA

Salmon Evolution AS

Samhallsbyggnadsbolaget i Norden AB

Sampo Oyj

Samsung Electronics Co Ltd

Samsung Engineering Co Ltd

Sandvik AB Sankyo Co Ltd

Sankyu Inc

Sanofi

Sanoma Oyj

Santander Consumer Bank AS

Sappi Ltd SATS ASA Sbanken ASA SBB i Norden AB

Sberbank of Russia PJSC

Scatec ASA

Schoeller Packaging BV

Sdiptech AB Seafire AB Seaway 7 ASA

Seche Environnement SA

Sectra Sverige AB Securitas AB Seiren Co I td



Sequoia Logistica e Transportes SA	Smarteye Sarl	Storebrand ASA	Tele2 AB	Trane Inc
Service Corp International PLC	Smartoptics Group AS	Storebrand Bank ASA	Teleflex Inc	Transocean Ltd
Seven & i Holdings Co Ltd	Snam SpA	StormGeo Holding AS	Telenor ASA	Traton SE
Severstal Group Holdings	Snap-on Inc	Storskogen Group AB	Telia Co AB	TRE Kronor Property Investment AB
SGL Carbon SE	Societe Generale SA	Straumann Holding AG	Tencent Holdings Ltd	Trelleborg AB
SGL TransGroup International A/S	Sogn og Fjordane Energi AS	Sumitomo Corp	Tenet Healthcare Corp	Trianon Rosengard Centrum AB
SGS SA	Sohgo Security Services Co Ltd	Sumitomo Heavy Industries Ltd	Teollisuuden Voima Oyj	Triodos Bank NV
Shanghai Jinjiang International Hotels				
Co Ltd	Sojitz Corp	Sundrug Co Ltd	Teqnion AB	Trivium Packaging Finance BV
Shenzhen Mindray Bio-Medical				
Electronics Co Ltd	Solaris Midstream Holdings LLC	Sungrow Power Supply Co Ltd	Teradyne Inc	Tronox Holdings PLC
Shenzhou International Group Holdings				
Ltd	Solvay SA	Surgical Science Sweden AB	Tereos EU NV	Tryg A/S
Shimizu Corp	Sonic Automotive Inc	Suzuken Co Ltd/Aichi Japan	Terna - Rete Elettrica Nazionale	Tyler Technologies Inc
Shinnihon Corp	Sony Group Corp	Svenska Handelsbanken AB	Terreno Realty Corp	Ube Industries Ltd
Shionogi & Co Ltd	Sparbanken Skane AB	Swedbank AB	Tesco PLC	UBS AG
Siam Cement PCL/The	SpareBank 1 Nord Norge	Swedbank Robur Fonder AB	Teva Pharmaceutical Finance Co BV	UCB SA
Siemens AG	Sparebank 1 Oestlandet	SwedenCare AB	Texas Instruments Inc	Ultimovacs ASA
Siemens Gamesa Renewable Energy				
SA	SpareBank 1 SMN	Swisscom AG	Thule AB	UltraTech Cement Ltd
Sievi Capital Oyj	SpareBank 1 SR-Bank ASA	Symrise AG	Thunderful AB	UNFI Canada Inc
SIG Combibloc Group AG	Sparebanken Vest	Syneos Health Inc	Tinkoff Bank JSC	Unilever PLC
Sika AG	SPCM SA	Synthomer PLC	T-Mobile US Inc	Uniphar PLC
Sikri Holding AS	Spinnova Oyj	Taisei Corp	Tokio Marine Holdings Inc	United Parcel Service Co
Silicon Valley Bank	Spirax-Sarco Engineering PLC	Taiwan Semiconductor Manufacturing	Tokmanni Oy	United States Steel Corp
		Co Ltd		
Sinbon Electronics Co Ltd	Sporton International Inc	Takashimaya Co Ltd	Tokyo Tatemono Co Ltd	Universal Health Services Inc
Sinch AB	SSAB AB	Takeda Pharmaceutical Co Ltd	TOMRA Systems ASA	Upfield BV
Sistema PJSFC	Standard & Poor's Corp	Talenom Oyj	Topdanmark AS	UPM-Kymmene Oyj
Sizzling Platter LLC	Stellantis NV	Tallgrass Energy Partners LP /	TOPPAN INC	Uponor Oyj
		Tallgrass Energy Finance Corp		
Skandinaviska Enskilda Banken AB	Stenhus Fastigheter I Norden AB	Tata Consultancy Services Ltd	TotalEnergies SE	Upsales Technology AB
Skanska AB	STERIS PLC	Tatneft PJSC	TOTVS SA	US Foods Inc
SKF AB	Stillfront Group AB	TDK Corp	Toyo Suisan Kaisha Ltd	Valmet Oyj
Skyworks Solutions Inc	Stonegate Pub Co Financing 2019 PLC	•	Toyota Boshoku Corp	Vantage Towers AG
SmartCraft ASA	Stora Enso Oyj	TEGNA Inc	Toyota Industries Corp	Varbergs Sparbank AB



Vattenfall AB Veeva Systems Inc

Veidekke ASA

Venustech Group Inc

VERBIO Vereinigte BioEnergie AG

Verkkokauppa.com Oyj Vestas Wind Systems A/S

Vestum AB

Viatris Inc

Victoria's Secret & Co

Vimian Group AB

Visolit AS

Vitec Software Group AB

VNV Global AB

Volkswagen AG

Volvo Car AB

Vow ASA

Walmart Inc

Wanhua Chemical Group Co Ltd

Washington Federal Inc

WD-40 Co

Weatherford International Holding Bermuda Ltd

Webuild SpA

WEPA Hygieneprodukte GmbH

Western Midstream Operating LP

WH Group Ltd

Wheel Bidco Ltd

Xiabuxiabu Catering Management China Holdings Co Ltd

Xshore AB

Xvivo Perfusion AB

Yamada Holdings Co Ltd Yara International ASA

**YIT PLC** 

Yum China Holdings Inc

Yunnan Energy New Material Co Ltd

Zealand Pharma A/S

Zurich Insurance Group AG

Zutec Holding AB