

Table of contents

Introduction

Key quantitative data

Methodology

Danske Bank Green Finance Framework

Green bond development

Auditor's Limited Assurance Report

Contact

# Table of contents

4	A sincere thank you to our green bond investors	19	Independent Auditor's Assurance Report on the green loan allocation reporting
5	Key quantitative data		
		21	Contact
8	Methodology		
		22	About Danske Bank
10	Danske Bank Green Finance Framework		
10	Green loan categories	23	Disclaimer
11	Selection and evaluation processes		
12	Green bond development		
13	Danske Bank green bond		
17	Realkredit Danmark green bonds		

Introduction

# A sincere thank you to our green bond investors

2024 ended as the warmest year on record and was the first year with global temperatures higher than 1.5°C above preindustrial levels, underscoring the challenges of climate change and the urgency of addressing it. The task ahead is daunting. Profound transformation of society is needed if we hope to change the dire trajectory of more frequent and more severe weather events and significant biodiversity loss.

At Danske Bank, being an enabler of the transition to a low-carbon society is an integral part of our purpose, and since launching our Climate Action Plan in January 2023, we have been reporting annually on our progress against set climate targets. Furthermore, with the introduction of our commercial Forward '28 strategy in June 2023, we have reinforced sustainability as a key strategic pillar for Danske Bank.

As a large Nordic bank, deeply rooted in Nordic economies, we evolve alongside society. Our pathway is closely tied to the transitions occurring within the real economy and the sectors in which we operate. Therefore, strong collaboration with our customers is essential to successfully achieve our climate ambitions.

The transition to a low-carbon society will largely be driven by investments in developing and deploying low-carbon technologies, facilities and operations. We are committed to supporting our customers in their green transitions, offering a range of solutions, from financing large-scale infrastructure projects to providing loans on favourable terms for homeowners seeking energy-efficiency improvements.

Although the transition presents challenges, it also offers opportunities – for our customers, for us and for the societies we are part of – if we work together to address the most pressing challenge of our time.

In March 2019, the Danske Bank Group ('Danske Bank') launched its Green Bond Framework and issued two inaugural green bonds. The first bond was issued in March 2019 by Danske Bank A/S and the second in April 2019 by Realkredit Danmark A/S. Since January 2023, Danske Bank A/S green bonds have been issued under Danske Bank's Green Finance Framework, published in November 2022.


During 2024, we continued to see a growth in green lending provided by Danske Bank A/S and Realkredit Danmark A/S. The total volume of green loans issued by Danske Bank A/S to customers grew from EUR 5.6 billion in 2023 to EUR 6.6 billion at the end of 2024. The total volume of green loans issued by Realkredit Danmark A/S grew from approximately DKK 27.1 billion in 2023 to DKK 29.0 billion at the end of 2024. Green buildings and renewable energy projects remain the largest categories within our green loan portfolio.

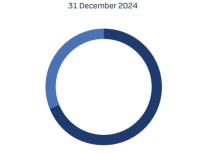
This Green Bond Report provides an overview of our progress with green lending and the allocation of funds. In line with expectations and guidelines for green bond reporting, it also provides details of the estimated avoided emissions our lending activities have achieved.

We sincerely thank you for your cooperation in channelling capital into investments that enable the transition to a low-carbon, climate-resilient and sustainable economy.



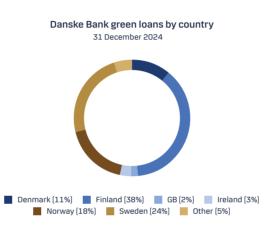
# Key quantitative data

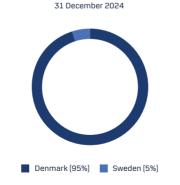




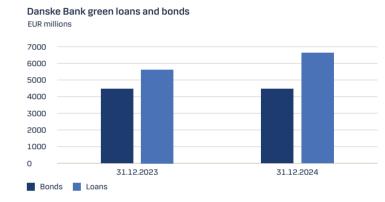
Green buildings (69%) Renewable energy (31%)

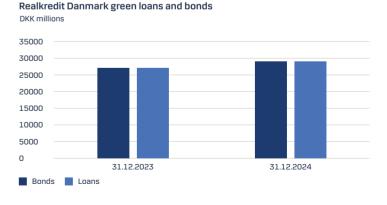
Realkredit Danmark green loans by category





Realkredit Danmark green loans by country





Green loan categories	Danske Bank

	Use of proceeds (EUR millions)	Annual renewable energy produced (MWh)	Annual energy savings (MWh)	Waste treated annually (t)	Energy storage capacity (MW)	Annual energy transmitted (MWh)	Annual GHG emissions avoided (tCO2e)	SDGs <sup>5</sup>
Clean transportation	1,107.0						39,015	11
Renewable energy     Hydropower     Solar and wind     Bioenergy     Energy transmission     Energy storage     Other	1,932.3 328.9 638.8 513.2 302.1 141.4 7.9	5,028,282 1,091,541 1,304,308 2,632,433			1,121	711,599,287 711,599,287	836,774 208,484 249,123 379,167	7 summer
Green buildings	3,422.9		24,068				3,240	7 minimum
Pollution prevention and control	126.1			561,443				11 me manufert. 12 mercent an engertin
Environmentally sustainable management of living natural resources and land use	30.4						73,500	14 # 15 #
Total	6,618.7	5,028,2821	24,068²	561,443	1,1213	711,599,287	952,5294	
Assessed tonnes CO <sub>2</sub> e savings per EUR millions							143.9	

<sup>&</sup>lt;sup>1</sup> Includes 1,501,432 MWh of future production (projects under construction).

<sup>&</sup>lt;sup>2</sup> Includes 5,998 MWh of future energy savings (projects under construction) and 8,285 MWh of energy savings from major renovations.

<sup>3</sup> Includes 1,078 MW of future storage capacity (projects under construction).

<sup>4</sup> Includes 271,637 tonnes CO e annual greenhouse gas (GHG) emissions avoided of future projects under construction.

<sup>&</sup>lt;sup>5</sup> For further information on Danske Bank's green loan categories and their contribution on the UN Sustainable Development Goals, we refer to Danske Bank's Green Finance Framework.

Green loan categories Realkredit Danmark

	Use of proceeds (DKK millions)	Annual renewable energy produced (MWh)	Annual energy savings (MWh)	Annual energy transmitted (MWh)	Annual GHG emissions avoided (tCO2e)	SDGs <sup>6</sup>
Renewable energy	8,892.9 326.2 516.0 1,194.8 6,855.8	824,414 27,189 208,141 589,084		5,391,202 5,391,202	91,714 2,459 39,755 49,500	7 streets in the street of the
Green buildings	20,145.4		17,303		1,323	7 distribution on
Total	29,038.3	824,414	17,303	5,391,202	93,037	
Assessed tonnes CO <sub>2</sub> e savings per DKK millions					3.2	

Attributable to green bond investors:





# Methodology

#### **Reporting Principles**

- This report is inspired by the impact reporting guidelines provided in the Nordic Public Sector Issuers' Position Paper on Green Bonds Impact Reporting (2024 version).
- The portfolio is analysed on the basis of data as of 31 December 2024. Full-year impact is accounted for irrespective of when an asset is included in the green portfolio – except for clean transportation, for which actual inclusion or maturity of loan during 2024 is accounted for.
- Because we manage the registry of eligible green loans and outstanding bonds, a portfolio approach is applied. Furthermore, our approach assumes a pro-rate allocation of loans to each outstanding bond.
- The estimated emissions savings are calculated on the basis of comparisons against most relevant baselines, specified below.

### Estimated data on emissions savings

Danske Bank reports either ex-ante (expected impact) or ex-post (actual impact) estimated emissions savings of the green loans financed by the green bonds on an aggregate basis per green loan category using available methodologies reasonable at the time of reporting. Due to a timing lag in reporting, some of the actual data

is based on 2024 figures. However, for some reporting, we have utilised historical data, according to availability. In the absence of customer-specific data, Danske Bank has applied estimates that are relevant in relation to both the type and the location of the asset. If relevant estimates cannot be obtained for specific loans, the impact of those loans are excluded from the calculations. The emissions savings numbers are subject to some uncertainties that cannot be fully eliminated.

For energy production and energy savings, emissions savings have been converted into greenhouse gas emissions savings using a baseline emission factor of 191g CO<sub>2</sub>e/kWh¹ for electricity production in mainland EU and Norway, in line with the latest position paper on impact reporting from the Nordic Public Sector Issuers (NPSI). To show the share of estimated emission savings from renewable electricity generation, a breakdown per renewable energy subcategory is included in this report.

For green buildings, national building standards are used as a baseline for estimating impacts, as recommended by the NPSI position paper. For buildings for which we are unable to obtain actual energy consumption figures, we estimate the energy savings based on the building certificate requirements, national building requirements, year of construction and area.

#### Danske Bank's share of finance

When calculating the estimated emissions savings resulting from the use of proceeds, it is relevant to only recognise the part generated from Danske Bank's share of finance – except for leasing agreements in which full allocation is accounted for.

**Estimated emissions savings attributable to green bond investors** The green bond portfolio has financed only part of the green loan

portfolio. This part is calculated by dividing the net proceeds (outstanding notional) of the green bond portfolio with the outstanding notional of the green loan portfolio.

		Description	Baselines
φ <sub>-</sub>	Clean transportation	Annual vehicle km* emissions from fossil fuel-based alternative – tailpipe emissions from leased vehicle	EU fleet-wide $\mathrm{CO}_2$ emission targets for fossil fuel-based alternatives
<b>8</b> 0	Renewable energy	Annual production of renewable energy MWh* baseline emission factor – project emissions factor	Electricity: 191g CO <sub>2</sub> e/kWh  Biofuel: Jet fuel 89g CO <sub>2</sub> e/MJ <sup>2</sup> Diesel 94g CO <sub>2</sub> e/MJ <sup>3</sup>
	Green buildings	Avoided emissions are calculated by comparing the energy efficiency of the financed building against the energy efficiency of reference building  For major renovations, the avoided emissions are calculated by the change in energy use from renovation	Electricity: National building requirements as of the year of construction  Electricity: 191g CO <sub>2</sub> e/kWh  Heating: National emission factors
Q	Pollution prevention and control	Annual waste managed in tonnes	Untreated waste (zero tonnes)
<u></u>	Environmentally sustainable management of living natural resources and land use	Annual sequestered carbon in tonnes $\mathrm{CO}_2$	Zero tonnes of CO <sub>2</sub> stored

 $^2$  ICAO CORSIA Methodology for Calculating Actual Life Cycle Emissions Values (June 2022)  $^3$  EU RED II (EU) 2018/2001

Green Bond Report 2024

Table of contents

Introduction

Key quantitative data

Methodology

Danske Bank Green Finance Framework

# Danske Bank **Green Finance Framework**

An amount equal to the net proceeds of the green bonds will be used to finance or refinance, in whole or in part, loans or investments located predominantly in the Nordic region and originated by Danske Bank. These loans and investments will promote the transition to low-carbon, climate-resilient and sustainable economies. All lending and investment activities are subject to Danske Bank's Green Finance Framework in accordance with the green loan categories stated below.

Green loans from portfolios of assets per issuing entity are eligible for financing and refinancing by green bonds.



### Selection and evaluation processes

Sustainability experts within lending units evaluate potential green loans and their compliance with the green loan categories presented in the Green Finance Framework. If the analysis so requires, Danske Bank will ask for additional information, such as environmental impact assessment or life-cycle analysis. Danske Bank might also ask the customer to sign a side letter specifying the purpose of the financing in case it is unclear. Based on the analysis, lending units can nominate loans as potential green loans.

When potential green loans have been nominated, a detailed description will be presented to Danske Bank's Green Bond Committee (GBC). The GBC is solely responsible for the decision to approve a loan, in line with the green loan categories to be funded by green bonds.

Danske Bank then records the green loans and related environmental details, together with the GBC's decision, into a dedicated registry (green registry). Some of the issuing entities within the Danske Bank Group may form their own sub-committee, set up by and reporting to the GBC, and/or keep their separate green registries.

The GBC convenes a minimum of six times a year and when otherwise considered necessary. The GBC is chaired by the Head of Group Treasury and consists of representatives from, for example, Sustainable Finance, Group Sustainability, Group Funding, Group Risk Management and Risk Management Realkredit Danmark. The Asset & Liability Committee of the Danske Bank Group governs the GBC and approves the Green Finance Framework.

### Selection and evaluation processes

Evaluation of potential green loan

Nomination of potential green loan

Potential green loan is either approved or rejected by Danske Bank's Green Bond Committee Approved green loan eligible for financing or refinancing by green bond



# Green bond development

In March 2019, the Danske Bank Group launched its Green Bond Framework and issued two inaugural green bonds. The first was issued in March 2019 by Danske Bank A/S and the second was issued in April 2019 by Realkredit Danmark A/S. In May 2020, Realkredit Danmark introduced a new SEK-denominated green mortgage covered bond and increased the size of the DKK-denominated green bond via tap auctions throughout 2020. In June 2021, Danske Bank A/S issued its second green bond, and Realkredit Danmark A/S issued its third green bond. In February 2022, Danske Bank A/S issued its third green bond, with Realkredit Danmark A/S issuing its third DKK-denominated bond in May and increasing the volume of the June 2021 DKK-denominated and May 2020 SEK-denominated bonds via tap auctions.

After publishing the updated Green Finance Framework in November 2022, Danske Bank A/S issued the first green bond under the new Finance Framework in January 2023. The second issuance for 2023 followed shortly after with Danske Bank A/S making its first green bond SEK issuance in February 2023. The strong green loan origination throughout 2023 allowed Danske Bank A/S to return both in June and November to the EUR green bond market. Both in terms of number of deals and the funding volume obtained in green bond format, 2023 was the most active year yet for Danske Bank A/S issuance under the Green Bond Framework.

As a testament to the long-term investor work and well-recognised Green Finance Framework for green bond issuance, Danske Bank A/S issued its inaugural Tier-2 green bond in November 2024. This was the tenth benchmark bond issuance since the framework was launched. Furthermore, Realkredit Danmark A/S achieved continuous growth in the green bonds already outstanding.



## Danske Bank green bond

Issuer Danske Bank A/S
ISIN XS2351220814

Status Non-Preferred Senior Fixed Rate Green Bond

Rating BBB+/A/Baa2 by S&P/Fitch/Moody's

Issue Date 9 June 2021

Maturity Date 9 June 2029

Issue size EUR 500 million

Coupon 0.750% p.a.

Re-offer spread MS+88bps

Listing Irish Stock Exchange

Joint Bookrunner Danske Bank

The distribution was very balanced, high quality and very well diversified among jurisdictions. Germany/Austria represented the largest part (38%); however, six other jurisdictions represented more than 5% each. Asset managers were the predominant investor type at 60%, followed by pension/insurance funds (22%).

IssuerDanske Bank A/SISINXS2443438051

Status Non-Preferred Senior Fixed Rate Green Bond

Rating BBB+/A/Baa2 by S&P/Fitch/Moody's

Issue Date 17 February 2022

Maturity Date 17 February 2027

Issue size EUR 750 million

Coupon 1.375% p.a.

Re-offer spread MS+85bps

Listing Irish Stock Exchange

Joint Bookrunner Danske Bank

The distribution was very granular and well- spread among jurisdictions. Germany/Austria accounted for the largest part (26%); however, five other jurisdictions each took 10% or more. Asset managers dominated (62%), followed by banks (15%) and pension/insurance funds (11%).

## Danske Bank green bond - continued

IssuerDanske Bank A/SISINXS257369576

Status Preferred Senior Fixed Rate Green Bond

Rating A+/A+/A3 by S&P/Fitch/Moody's

Issue Date3 January 2023Maturity Date10 January 2031Issue sizeEUR 1,000 millionCoupon4.125% p.a.

Re-offer spread MS+125bps

Listing Irish Stock Exchange

Joint Bookrunner Danske Bank

Geographically, both tranches were well dispersed across major European centres, led by the UK/ Ireland with double-digit percentages into the Nordic countries, Germany/Austria and France. Funds and asset managers took the largest share [79%], with pension/insurance funds [11%] runners-up for the green tranche.

Issuer Danske Bank A/S

ISIN XS2592778257 | XS2592777283 | XS2592778414

Status Preferred Senior Fixed Rate Green Bond

Rating A+/A+/A3 by S&P/Fitch/Moody's

Issue Date 21 February 2023

 Maturity Date
 03-Mar-26 | 03-Mar-26 | 03-Mar-28

 Issue size
 SEK 1.2 bn | SEK 800m | SEK 500m

 Call Option
 03-Mar-25 | 03-Mar-25 | 03-Mar-27

Coupon MS+85bps I 4.558% I 4.558%

Re-offer spread MS+85bps I MS+85bps I MS+115bps

Listing Irish Stock Exchange

Joint Bookrunner Danske Bank

The green bonds were predominantly placed with Swedish investors (87%), complimented by pockets of demand in Denmark, Norway and France. The investor types consisted of asset managers (70%), banks and private banks (14%) and pension/insurance funds (16%).

## Danske Bank green bond - continued

Issuer Danske Bank A/S
ISIN XS2637421848

Status Non-Preferred Senior Fixed Rate Green Bond

Rating Baa2/BBB+/A by Moody's/S&P/Fitch

Issue Date 23 June 2023

Maturity Date 21 June 2030

Issue size EUR 1,000 million

Coupon 4.75% p.a.

Re-offer spread MS+170bps

Listing Irish Stock Exchange

Joint Bookrunner Danske Bank

In terms of allocations, UK/Ireland took the largest share with 47%, followed by Germany/ Austria/Switzerland (DACH) (19%), Benelux (13%) and the Nordic countries (10%). Asset managers were the decisive type of investors in the issue, taking 76% of the total size and were followed by pension/insurance funds (11%) and central banks/official institutions (7%).

IssuerDanske Bank A/SISINXS2715918020

Status Non-Preferred Senior Fixed Rate Green Bond
Rating Baa2/BBB+/A+ by Moody's/S&P/Fitch/S&P/ Fitch

Issue Date 09 November 2023

Maturity Date 09 November 2028

Issue size EUR 500 million

Coupon 4.5% p.a.

Coupon 4.5% p.a. Re-offer spread MS+135bps

Listing Irish Stock Exchange

Joint Bookrunner Danske Bank

In terms of allocations, DACH and UK/Ireland each took about one third of the notes, while the Nordic countries, Benelux and France had 7% shares. Asset managers accounted for the main type of investors in the issue, taking 68% of the total size, followed by different pockets of interest from banks [23%]. The high degree of granularity was underlined by about 190 unique orders good at reoffer.

## Danske Bank green bond - continued

Issuer Danske Bank A/S
ISIN XS2941605409

Status Subordinated Fixed Rate Resettable Tier 2

Green Bonds

Rating BBB+/A-/BBB+ by S&P/Fitch/Scope

Issue Date 19 November 2024
Maturity Date 19 November 2036
Issue size EUR 500 million
Coupon 3.75% p.a.

Re-offer spread MS+155bps

ListingJoint Irish Stock Exchange

Bookrunner Danske Bank

The deal had a large take up from dedicated green mandates and conventional portfolios of real money accounts, spearheaded by fund and asset managers (65%). Central banks/ official institutions and insurance/pension funds had almost equal shares of a combined 30% allocation, leaving banks/private banks with 5%.

## Realkredit Danmark green bonds

Issuer Realkredit Danmark A/S

ISIN DK0004630001

Status SDRO
Outstanding Notional SEK

Capital Centre Capital Centre T

Rating AAA/AAA by S&P/Scope Ratings

1st Issue Date23 August 2024Maturity Date1 October 2028Issue sizeSEK 1,820.0 million

Initial Coupon 4.00% p.a. Interest rate spread 0.47% p.a.

Listing Nasdaq Copenhagen A/S

Realkredit Danmark green covered bonds are launched and sold via auctions, and investors are therefore unknown to the issuer.

Issuer Realkredit Danmark A/S

ISIN DK0004623576

Status SDRO
Outstanding Notional DKK

Capital Centre Capital Centre T

Rating AAA/AAA by S&P/Scope Ratings

1st Issue Date 10 May 2022 Maturity Date 1 July 2026

Issue size DKK 18,768.1 million

Initial Coupon 0.00% p.a. Interest rate spread 0.09% p.a.

Listing Nasdaq Copenhagen A/S

Realkredit Danmark green covered bonds are launched and sold via auctions, and investors are therefore unknown to the issuer.

## Realkredit Danmark green bonds - continued

Issuer Realkredit Danmark A/S

ISIN DK0004629508

Status SDRO
Outstanding Notional DKK

Capital Centre T

Rating AAA/AAA by S&P/Scope Ratings

1st Issue Date 17 May 2024 Maturity Date 1 July 2028

Issue size DKK 9,089.1 million

Initial Coupon 3.90% p.a. Interest rate spread -0.02% p.a.

Listing Nasdaq Copenhagen A/S

Realkredit Danmark green covered bonds are launched and sold via auctions, and investors are therefore unknown to the issuer.

# Independent Auditor's Assurance Report on the **green loan allocation reporting**

#### To the stakeholders of Danske Bank A/S

Danske Bank A/S has engaged us to provide limited assurance on the green loan allocation reporting included in column 'Use of proceeds in EUR millions' and 'Use of proceeds in DKK millions' (hereinafter referred to as 'the Allocation report') for the year ended 31 December 2024, presented in the first column of the two tables on pages 6 and 7 in the Green Bond Report 2024. The Allocation report was prepared to report on the allocation of green loans in accordance with the Green Finance Framework 2022 and accordingly, our report may not be suitable for another purpose. Our assurance engagement was limited to assessing the accuracy of the allocation of the outstanding green loans.

Other than described in the preceding paragraphs, which set out the scope of our engagement, we did not perform assurance procedures on the remaining information included in the Green Bond Report 2024 and accordingly, we do not express an opinion on this information.

## Management's responsibility

Management of Danske Bank A/S is responsible for designing, implementing, and maintaining internal controls over information relevant to the preparation of the data and information in the Allocation report, ensuring it is free from material misstatement, whether due to fraud or error. Furthermore, Management is responsible for establishing objective criteria for preparing the Allocation report as described in the Green Finance Framework 2022 on pages 6-11 and for measuring and reporting the allocation of outstanding green loans based on the Green Finance Framework 2022, including the

allocation of outstanding green loans in accordance with the Green Loan Evaluation and Selection Process on page 12 (hereinafter referred to as 'the Applicable criteria').

#### Auditor's responsibility

Our responsibility is to express a limited assurance conclusion based on our engagement with Management and in accordance with the agreed scope of work. We have conducted our work in accordance with ISAE 3000 (Revised) Assurance Engagements Other than Audits or Reviews of Historical Financial Information and additional requirements under Danish audit regulation, to obtain limited assurance about our conclusion.

We are responsible for:

- planning and performing the engagement to obtain limited assurance about whether the Allocation report is free from material misstatement, whether due to fraud or error, and prepared, in all material respects, in accordance with the Applicable criteria.
- forming an independent conclusion, based on the procedures we performed and the evidence we obtained, and
- reporting our conclusion to the stakeholders of Danske Bank A/S.

Deloitte Statsautoriseret Revisionspartnerselskab applies International Standard on Quality Management 1, ISQM 1, which requires the firm to design, implement and operate a system of quality management including policies or procedures regarding compliance with ethical

requirements, professional standards and applicable legal and regulatory requirements. We have complied with the requirements for independence and other ethical requirements of the International Ethics Standards Board for Accountants' International Code of Ethics for Professional Accountants (IESBA Code), which is founded on fundamental principles of integrity, objectivity, professional competence and due care, confidentiality and professional behaviour, and ethical requirements applicable in Denmark.

A limited assurance engagement is substantially less in scope than a reasonable assurance engagement. Consequently, the level of assurance obtained in a limited assurance engagement is substantially lower than the assurance that would have been obtained had we performed a reasonable assurance engagement.

#### Work performed

We are required to plan and perform our work in order to consider the risk of material misstatement in the Allocation report. To do so, we have:

- conducted interviews with data owners and internal stakeholders to understand the key processes and control activities for assessing the use of the proceeds, measuring, recording and reporting the allocation data.
- on a sample basis, reviewed evidence to check the accuracy of the allocation of outstanding green loans in accordance with the Applicable criteria as set out in the Green Finance Framework 2022.

- · made inquiries regarding significant developments in allocation.
- considered the presentation and disclosure of outstanding green loans included in the Allocation report, and
- evaluated the evidence obtained.

### **Our conclusion**

Based on the procedures performed and the evidence obtained, nothing has come to our attention that causes us not to believe that the Allocation report for the year ended 31 December 2024, presented on page 6 and 7, has been prepared, in all material respects, in accordance with the Applicable criteria as set out in the Green Finance Framework 2022.

Copenhagen, 13th March 2025

### Deloitte

Statsautoriseret Revisionspartnerselskab Business Registration No. 33 96 35 56


Kasper Bruhn Udam

State Authorised
Public Accountant

MNE no 29421

Mads StærdahL Rosenfeldt

ESG Partner



# Contact

For more information about Danske Bank green bonds, please contact:



Samu Slotte Global Head of Sustainable Finance samu.slotte@danskebank.com +358 (0)10 546 7977


Head office Bernstorffsgade 40 DK-1577 København V, Denmark +45 33 44 00 00



Bent Østrup Callisen Head of Group Funding **Group Treasury** call@danskebank.dk



Hella Gebhardt Rønnebæk Chief Analyst hgeb@rd.dk



# About Danske Bank

Danske Bank is a Nordic bank with strong local roots and bridges to the rest of the world. For more than 150 years, Danske Bank has helped people and businesses in the Nordic countries realise their ambitions. Danske Bank is present in 10 countries with around 20,000 employees.



Learn more about how we work with sustainable finance at Danske Bank at www.danskebank.com.



For more news and insights, follow us on LinkedIn.



# Disclaimer

This report has been prepared by Danske Bank A/S. It is provided for informational purposes only and should not be considered investment, legal or tax advice. It does not constitute or form part of, and shall under no circumstances be considered as, an offer to sell or a solicitation of an offer to purchase or sell any securities mentioned in the report. Danske Bank makes no representation or warranties and gives no advice concerning the appropriate legal treatment, regulatory treatment, accounting treatment or possible tax consequences in connection with an investment in securities mentioned in the report. Before proceeding with any such investment, investors should determine, without reliance upon Danske Bank A/S, the economic risk and merits, as well as the legal, tax, regulatory and accounting characteristics and consequences, of such an investment and that investors are able to assume these risks. Investors should conduct their own analysis, using such assumptions as they deem appropriate for making an investment decision.

While reasonable care has been taken to ensure that the report's contents are not untrue or misleading, no representation or warranty, express or implied, is made as to and no reliance should be placed on the fairness, accuracy, completeness or reasonableness of the information, opinions, estimates, projections and forward-looking statements contained in this report. Furthermore, labelling certain securities as 'green bonds' does not, directly or indirectly imply any representation or warranty of any kind that these securities will satisfy the expectation or perception of any third party as to what a 'green bond' label entails, neither at issuance nor in future. Danske

Bank A/S, its affiliates and subsidiaries accept no liability whatsoever for any direct or consequential loss, including without limitation any loss of profits, arising from reliance on this report.

Any opinions, estimates, projections and forward-looking statements are based on the beliefs, expectations and opinions of Danske Bank A/S at the date the statements are made. The statements may be subject to change, and Danske Bank A/S does not assume, and hereby disclaims, any obligation to notify any recipient of this report of any such change nor of any other changes related to the information provided in this report. This report is not a product of research analysts at Danske Bank A/S.

This report is protected by copyright and is intended solely for the designated addressee. It may not be reproduced or distributed, in whole or in part, by any recipient for any purpose without Danske Bank A/S's prior written consent.

Any reproduction or distribution of the report or other information appearing on the linked webpages, in whole or in part, or any disclosure of any of their contents may be prohibited or limited by the laws of certain jurisdictions. The content of this report is not intended for distribution to, or use by, any person in any jurisdiction or country where such distribution or use would be unlawful. By proceeding to any of the linked webpages you represent, warrant and agree to your compliance with all such prohibitions or limitations.

Danske Bank A/S Bernstoffsgade 40 DK-1577 København V

> CVR No. 611262 28 danskebank.com